

GPT Infraprojects Limited

Result Presentation Q4 & FY18

Safe Harbor



- This presentation and the accompanying slides (the "Presentation"), which have been prepared by GPT Infraprojects Limited (the "Company"), have been prepared solely for
 information purposes and do not constitute any offer, recommendation or invitation to purchase or subscribe for any securities, and shall not form the basis or be relied on in
 connection with any contractor binding commitment whatsoever. No offering of securities of the Company will be made except by means of a statutory offering document
 containing detailed information about the Company
- This Presentation has been prepared by the Company based on information and data which the Company considers reliable, but the Company makes no representation or warranty, express or implied, whatsoever, and no reliance shall be placed on, the truth, accuracy, completeness, fairness and reasonableness of the contents of this Presentation. This Presentation may not be all inclusive and may not contain all of the information that you may consider material. Any liability in respect of the contents of, or any omission from, this Presentation is expressly excluded
- Certain matters discussed in this Presentation may contain statements regarding the Company's market opportunity and business prospects that are individually and collectively forward-looking statements. Such forward-looking statements are not guarantees of future performance and are subject to known and unknown risks, uncertainties and assumptions that are difficult to predict. These risks and uncertainties include, but are not limited to, the performance of the Indian economy and of the economies of various international markets, the performance of the industry in India and world-wide, competition, the company's ability to successfully implement its strategy, the Company's future levels of growth and expansion, technological implementation, changes and advancements, changes in revenue, income or cash flows, the Company's market preferences and its exposure to market risks, as well as other risks. The Company's actual results, levels of activity, performance or achievements could differ materially and adversely from results expressed in or implied by this Presentation. The Company assumes no obligation to update any forward-looking information contained in this Presentation. Any forward-looking statements and projections made by third parties included in this Presentation are not adopted by the Company and the Company is not responsible for such third party statements and projections

Business & Financial Update Q4 & FY18



4.2%


Revenue Rs 537 crore



EBITDA Rs 85 crore



PAT Rs 21 crore



9.4%

152days

Working Capital From 232 days in Mar-15



Book to Bill Ratio Order book of Rs 20.7 bn



Concrete Sleepers' revenue grew **111% y-o-y** to Rs 1,322 mn in FY18, led by improving execution in South Africa

Board recommended a total dividend of 20% i.e. Rs. 2 per equity share

Order backlog of Rs 20.7 bn as of Mar-18, led by an order intake of Rs 6.1 bn; additionally, Further, **L1 in Rs 7.4 bn**



Consolidated (Rs mn)	Q4 '18	Q4 '17	Y-o-Y %	FY18	FY17	Y-o-Y %
Revenue	1,778.7	1,484.7	19.8%	5,206.5	5,088.5	2.7%
Other operating income	1.2	0.6	87.4%	163.8	11.7	-47.1%
Net Sales	1,779.9	1,485.4	19.8 %	5370.5	5,100.2	2.6%
Operating expenses	1,570.4	1,329.3	18.1%	4,519.3	4,429.8	-1.1%
EBITDA	209.5	156.0	34.3%	851.2	670.3	27.0%
EBITDA margin	11.8%	10.5%		16.3%	13.1%	
Depreciation	44.3	40.3	10.0%	220.5	175.2	25.8%
Interest	110.0	101.1	8.8%	391.5	377.5	3.7%
РВТ	55.3	57.9	-4.5%	239.3	208.2	14.9%
Tax Expenses	10.0	13.0	-23.1%	49.2	48.4	1.7%
PAT	45.2	44.8	0.9 %	190.0	159.8	18.9%
Share of Associate Profit & Minorities Interest	-3.3	0.4		9.2	3.8	
PAT after Minorities	48.5	44.4	8.0%	199.2	156.0	18.0%
PAT Margin	2.7 %	3.0 %		3.5%	3.1%	

• Exceptional Items in Q4 FY18 & FY18

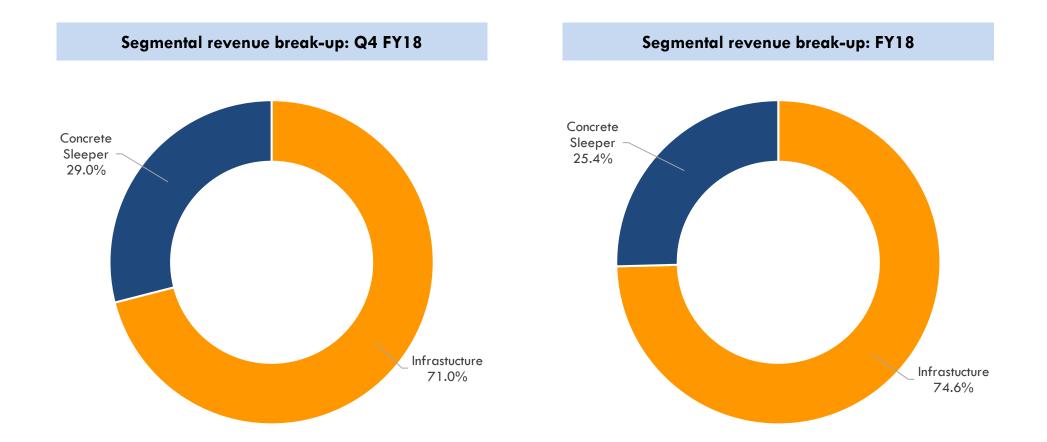
Write-off of **Rs 33.4 mn** on account of preoperative expenses and assets in one of the subsidiaries in



Rs Million	Mar-18	Mar-17	
Share Capital	291	145	
Reserves	1,823	1,788	
Minority interest	51	48	
Shareholders' Funds	2,165	1,982	
Secured Loans	104	132	
Trade payables	34	83	
Deferred Tax Liabilities	83	60	
Other liabilities	157	139	
Long Term Provisions	30	22	
Total Non-Current Liabilities	408	435	
Trade Payables	1,326	1,216	
Other Current Liabilities	795	588	
Short Term Borrowings	2,430	2,171	
Total Current Liabilities	4,551	3,975	
Total Liabilities	7,124	6,392	

Rs Million	Mar-18	Mar-17	
Fixed Assets incl. CWIP	1,528	1,450	
Long Term Loans & Advances	855	951	
Other Non Current Assets	359	410	
Total Non-Current Assets	2,743	2,810	
Inventories	805	691	
Sundry Debtors	960	793	
Cash and Bank	204	222	
Short term Loans and Advances	28	17	
Other Current Assets	2,384	1,859	
Total Current Assets	4,381	3,583	
Total Assets	7,124	6,393	







Key Orders Received during the year...

Segment	Projects	Client	Value (Rs Mn)
Infrastructure	Construction of ROB and approaches on NH-60, West Bengal	Public Works (Roads) Directorate, Govt of WB	2,100
Infrastructure	Construction of New Important Bridge in connection with doubling o Monigram - Nimtita	Eastern Railway	1,290
Infrastructure	Earth work , Minor Bridges, retaining wall including other ancillary works in Boko & Mirza	Northeast Frontier Railway	546
Infrastructure	Construction of bridge, earthwork in approached in Lalitpur-Jhansi section in connection with Bina-Jhansi 3rd line project.	North Central Railway	384
Infrastructure	Construction of bridge for Shakkar River for Gadarwara Railway Siding for NTPC	Konkan Railway Corporation Limited	382
Infrastructure	Construction of Bridge in coonection with doubling of Kiul to Gaya Railway Line	IRCON International Limited	370
Sleepers	Supply of Dual Gauge Sleepers for Bangladesh	Max & Toma	325

.... Leading to an Order Backlog of ~Rs 20.7 bn



Key Growth Drivers

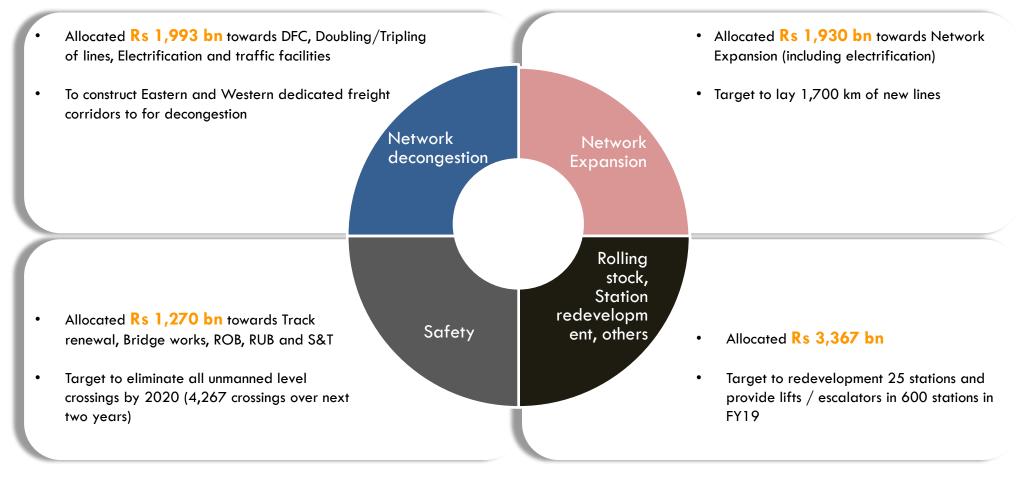
- Pick-up in Railway Capex
- Healthy Order Book, providing Revenue Visibility
- **Consistent Focus on Profitability**
- Strong Management; focus on Corporate Governance

Pick-up in Railway Capex

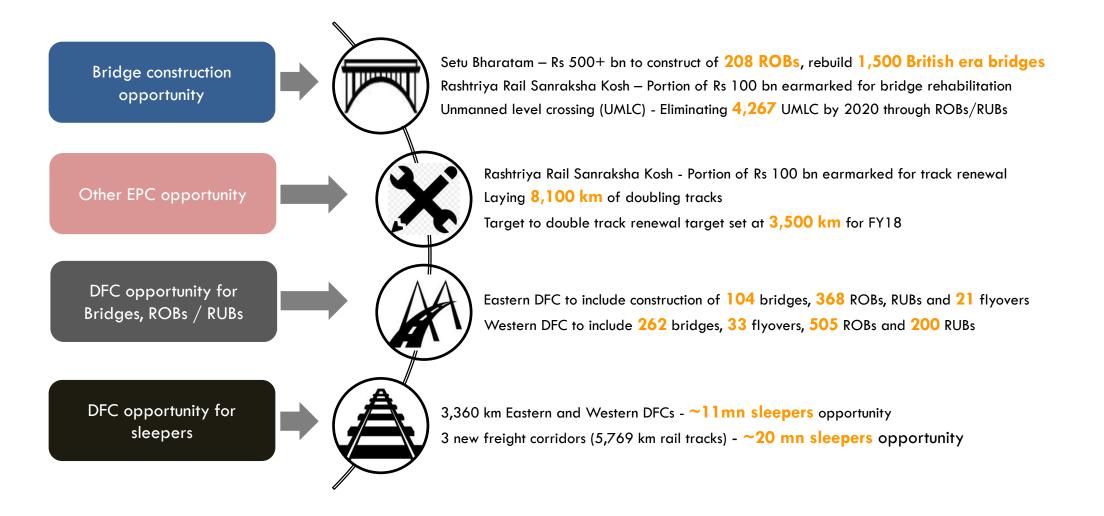


Medium Term (FY16-20) Investment Plan of Rs 8.56 tn by Indian Railways

FY19 Railway Capex pegged at Rs 1,480 bn, an increase of ~30% Y-o-Y





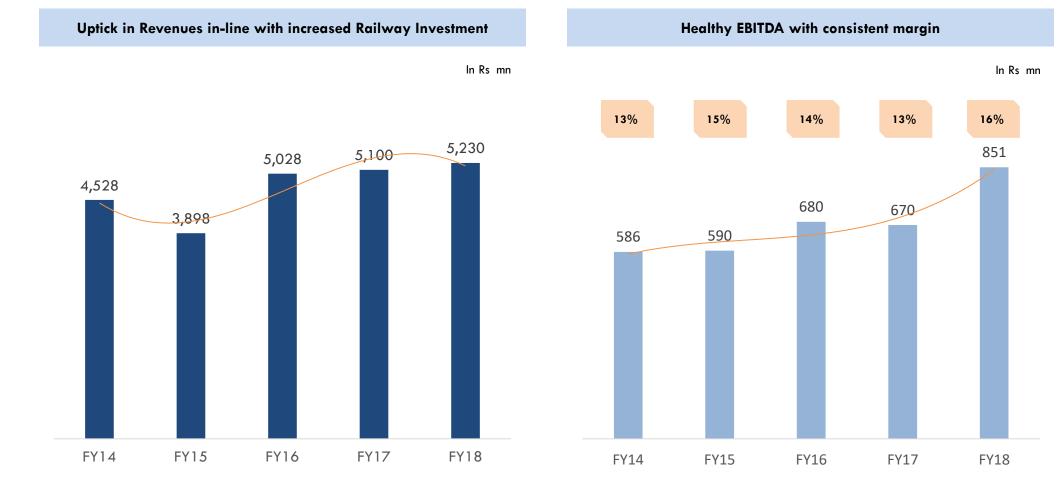






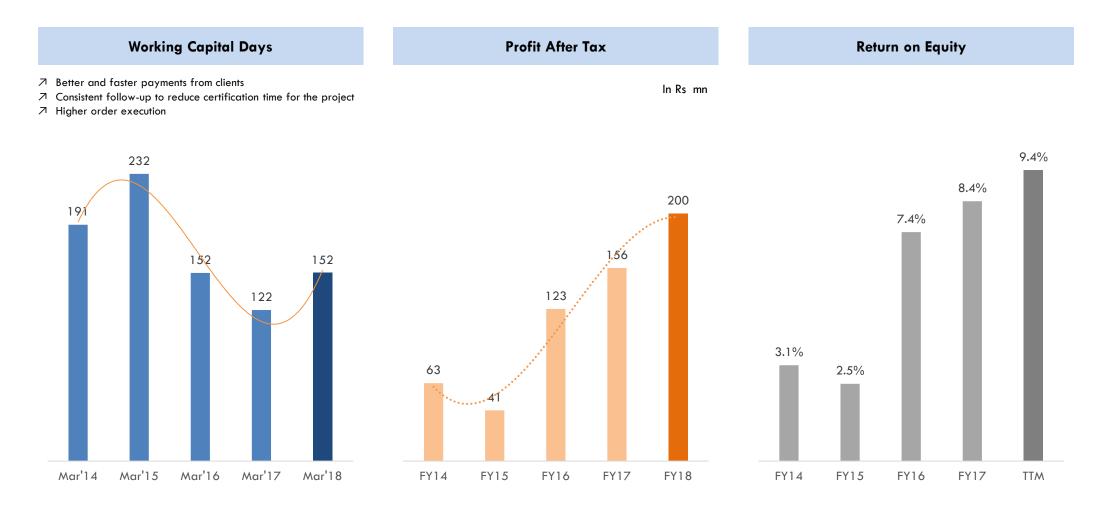
• Additionally, L1 in orders worth Rs 7.4 bn (not included in the current order book)





14





15

Experienced Management with Strong Industry Background





Dwarika Prasad Tantia Chairman

- With an experience of over 45 years, he leads the Company's growth initiatives.
- Responsible for the Company's entry into the sleeper business both in India and internationally. He is the Hony. Consul of Ghana in Kolkata



Shree Gopal Tantia Managing Director

- 35 years experience in infrastructure.
- Possessesstrongprojectexecutioncapabilitiesandmanagesthecompany'sdiversifiedcustomer relationship



Atul Tantia Executive Director

- Graduated Magna Cum Laude from Wharton School in Finance and Systems Engineering.
- Leads the company's manufacturing operations, manages relationship with banks and financial institutions



Vaibhav Tantia Director & COO

- Graduated Summa Cum Laude from Wharton School in Finance and Civil Engineering.
- Leads the EPC segment including management of projects and business development



Arun Kumar Dokania Chief Financial Officer

- B. Com, FCA with over 35 years experience in the infrastructure industry.
- Seasoned finance professional responsible for finance, accounts, banking and legal matters

Along with Focus on Better Corporate Governance





Kashi Prasad Khandelwal Independent Director

Is a fellow member and holds certificate of practice with the ICAI. Has wide knowledge on subjects like Union Budget, Accounting, Corporate Laws, Corporate Governance and Income Tax matters.

Mamta Binani

Independent Director

A fellow member and holds certificate of

practice with the ICSI. Was President of

ICSI in 2016 and has more than 15

years of experience in Corporate

Consultation & Advisory





Sunil Patwari Independent Director

Holds PGDM degree from IIM, Ahmedabad and is an associate member with ICAI. Has wide experience in the area of Business Management, Accounts, Taxation and Finance



Viswa Nath Purohit Independent Director

Is a fellow member and holds certificate of practice with the ICAI. He carries more than 55 years of experience in Accounts, Finance and Taxation



Shankar Jyoti Deb Independent Director

Holds a Bachelor's degree in Science and Bachelor's degree in Civil Engineering. Has completed a financial management programme from IIM, Calcutta. Has wide experience in designing, engineering and implementation of civil projects



Kunal Kumthekar Nominee Director

Holds a Bachelor's degree in Mechanical Engineering and an MBA degree. Is also a graduate of the Wharton Advanced Management Program. Has a rich experience in financial markets and was associated with JM Financial

Statutory Auditor

S R Baltiboi & Co. - Member firm of Ernst & Young



Marquee Private Equity Investor

Nine Rivers Capital -Funding in Jan 2010







Rs Million	FY15	FY16	FY17	FY18
Revenue	3,883	5,021	5,089	5,224
Other Operating Income	15	7	12	6
Net Sales	3,898	5,028	5,100	5,230
Operating expenses	3,309	4,347	4,430	4,379
EBITDA	590	680	670	851
EBITDA margin	13.5%	13.5%	13.1%	16.3%
Depreciation	198	191	175	221
Other Income	73	96	91	-
Interest	407	386	378	392
РВТ	59	200	208	239
Tax Expenses (Credits)	17	72	48	49
РАТ	42	128	160	190
Share of Associate Profit & Minorities Interest	(1)	(5)	(3)	9
PAT after Minorities	41	123	156	200

Consolidated Balance Sheet



Rs Million	Mar-16	Mar-17	Mar-18
Share Capital	143	145	291
Reserves	1,522	1,715	1,823
Shareholders' Funds	1,665	1,860	2,114
Secured Loans	40	132	104
Trade payables	74	85	34
Deferred Tax Liabilities	76	79	83
Other liabilities	135	139	1 <i>57</i>
Long Term Provisions	18	22	30
Total Non-Current Liabilities	343	457	408
Trade Payables	1,221	1,230	1,326
Other Current Liabilities	720	592	795
Short Term Borrowings	2,206	2,188	2,430
Total Current Liabilities	4,147	4,009	4,551
Minority Interest	42	48	51
Total Liabilities	6,197	6,374	7,124

Rs Million	Mar-16	Mar-17	Mar-18
Fixed Assets incl. CWIP	1,168	1,442	1,528
Long Term Loans & Advances	428	440	571
Other Non Current Assets	336	475	375
Total Non-Current Assets	1,932	2,356	2,474
Inventories	727	694	805
Sundry Debtors	827	887	1,009
Cash and Bank	308	227	436
Short term Loans and Advances	334	473	388
Other Current Assets	2,069	1,736	2,013
Total Current Assets	4,264	4,018	4,650
Total Assets	6,197	6,374	7,124



GPT Infraprojects Limited

- 🚨 Atul Tantia
- 🔀 atul@gptgroup.co.in

Stellar IR Advisors Pvt. Ltd. (Investor Relations)

🚨 Gaurang Vasani

- Pooja Sharma
- 🔀 <u>vgaurang@stellar-ir.com</u>
- pooja.sharma@stellar-ir.com



GPT Infraprojects Limited

CIN: L20103WB1980PLC032872

- GPT Centre, JC-25, Sector-III, Salt Lake City, Kolkata-700046, West Bengal
- +91 33 4050 7000

www.gptinfra.in